

International Journal of Applied Research

ISSN Print: 2394-7500 ISSN Online: 2394-5869 Impact Factor: 3.4 IJAR 2015; 1(3): 04-08 www.allresearchjournal.com Received: 13-01-2015 Accepted: 08-02-2015

Rajeev Ranjan

PG Research Scholar, Dept. of Aquaculture, Fisheries College & Research Institute, TNFU, Thoothukudi-8, Tamil Nadu, India.

M. Bavitha

PG Research Scholar, Dept. of fish processing technology, College of Fisheries Science, Muthukur (SVVU), Andhra Pradesh, India.

Correspondence: Rajeev Ranjan PG Research Scholar, Dept. of Aquaculture, Fisheries College & Research Institute, TNFU, Thoothukudi-8, Tamil Nadu, India.

Lupins - An alternative protein source for aquaculture diets

Rajeev Ranjan and M. Bavitha

Abstract

To support fast-growing and sustainable aquaculture production, the reduction in fishmeal has proven to be a challenge for the development of aquafeeds, because the most important protein source in aquaculture, the fish meal, is a limited resource. A variety of plant proteins have been investigated as possible fish meal replacements for aquaculture diets such as lupins are one of the plant varieties which is non-starch leguminous seeds with high protein sources. Plant protein meals and fishmeal differ in their nutrient composition due to former contains varying levels of antinutritional factors. Antinutritional factors can be reduced during feed extrusion. Typically, lupin seeds have a crude protein (CP) content of between 31 and 42%, which is higher than the content of most other grain legumes. Therefore, we can look the lupin meal as a plant protein source for aquaculture diets.

Keywords: Aquaculture, Fish meal, Alternative protein/ Lupin, Growth.

1. Introduction

Fish meal is the major protein source in feeds for aquaculture industry because of its high biological estimate, but this is a limited food stock. To support fast-growing and sustainable aquaculture production, the reduction in fishmeal has proven to be a challenge for the development of aquafeeds (FAO, 2012)^[9]. There has been considerable interest in the use of lupins as a partial or total replacement for fish meal in aquaculture feeds. A variety of plant meals have been tested as possible substitutes for fishmeal in a range of finfish and crustacean species (Tacon & Metian, 2008)^[22]. Among plant protein sources, cultivated lupin-species (Lupinus albus.) have good potential due to their high protein content (30-40 g/100g). Plant protein meals and fishmeal, however, differ in their nutrient composition and because the former contains varying levels of antinutritional factors. A factor which could limit the acceptance of lupin seeds is the presence of toxic alkaloids; which can be reduced by subjecting the seed to heat treatment and rinsing with water. The quality of a particular dietary protein source depends both on its digestibility and amino acid profile (Kaushik and Cowey, 1991)^[16]. Lupin (Lupinus sp.) is regarded as one of the legumes with high potential, due to its high protein content (30-50%) and low market prices. Fish feed constitutes between 50% and 70% of a commercial farmer's cost of production.

Replacement of fish meal with Lupins (*Lupinus* sp.) in aquaculture diets has been possible due to its nutritional value, availability and low price (Moyano *et al.*, 1992, Yones, 2005)^[17, 24]. Lupin seed meal (LSM) may be a good alternative vegetable protein of high nutritive quality when used at levels up to 30% or 40% in rainbow trout diets (De la Higuera *et al.*, 1988; Hughes, 1988; Gomes and Kaushik, 1989)^[7, 15, 13].

2. Fish Meal

Fishmeal is one of the most important ingredients in formulating aquafeeds. Its inclusion is primarily for its high quality protein, but has the additional benefit of its oil content and associated highly unsaturated fatty acids. Fish meal is mostly produced from whole pelagic (i.e., surface-dwelling fish not bottom-dwelling) fish (e.g., anchovy, herring, mackerel, menhaden, sardine, tuna) or seafood processing by products such as processing waste, viscera and other unused parts of fish (Hardy and Tacon, 2002; Yano *et al.*, 2008) ^[14] that have little or no use for human consumption. Fish meal is generally light brown in colour and is produced by cooking, pressing, drying and milling fresh raw fish and fish trimmings. It can be sold as four types; high quality meal, which is usually used in small-scale aquaculture units such as trout farms or marine species, a low temperature meal which is highly

digestible and used in salmon production, prime meal and fair/ average quality meal which has lower protein content and is used for pig and poultry feeds.

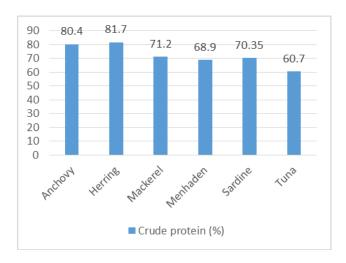


Fig 1: Fish meal use in Aquafeeds

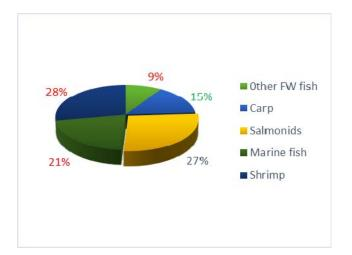
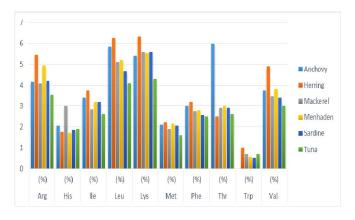


Fig 2: Proximate composition of various fish meals (%, dB) *



(Source: Ferouz Y. Ayadi et al., 2012)

Fig 3: Essential amino acid profiles for various fish meals (%, db)

(Source: Ferouz Y. Ayadi et al., 2012)

3. Lupin Seed Meal (LSM)

Lupin are used as ingredients in livestock feeds. The main species commonly used in fish feeds are *Lupinus angustifolius*, *Lupinus albus* and *Lupinus luteus* (De la higuera *et al.*, 1988; Burel *et al.*, 1998; Glencross *et al.*, 2005) ^[7, 3, 20]. Lupins are non-starch leguminous seeds with high protein sources. It is a leguminous plant within the genus Lupinus, a group within the bean and pea family, the Fabaceae. The lupin products that have been evaluated in aquaculture diets are meal prepared from both whole seed and dehulled seed (Lupin kernel meal). The lupin kernel meal is produced by removal of the indigestible seed coat i.e. dehulling. Western Australia has now become the largest grower, producing more than 85% of world's lupin crop and exports most of it as animal feed.

Whole LSM contains approximately 16% (db) crude fiber, whereas dehulled LSM has only around 3.7% (db) (Chien and Chiu, 2003). Depending on the species, CP of dehulled extruded LSM is approximately 42-55% (db), compared to 32-38% (db) for whole LSM (Burel *et al.*, 2000; Chien; Chiu 2003 and Glencross *et al.* 2005) ^[2, 5, 20]. Lysine and methionine content for dehulled and whole lupin is similar. Disadvantages of whole LSM are high fiber contents and antinutrients such as a- galactosides, trypsin inhibitor and inositol phosphates.

4. Antinutritional Factors

ANFs are mainly alkaloids that effect palatability and can be washed out using water. Dehulling increases the nutritive value of LSM by reducing the fiber content (Davis *et al.*, 2002; Chien Chiu, 2003) ^[6, 20], increasing the CP content and decreasing the amount of carbohydrates without affecting the lipid level. Other antinutritional factors present in lupin include oligosaccharides, phytate, saponin and protease inhibitors (Chhorn Lim *et al.*, 2008) ^[4]. The mode of action of these ANF also varies, with some affecting palatability, others digestion and some interfering with metabolic rate (Francis *et al.*, 2001) ^[11].

Antinutrient	Lupinus angustifolius	Lupinus albus	Lupinus luteus	
Trypsin inhibitor	0.13	0.09	0.18	
Alkaloids	< 0.20	< 0.10	< 0.50	
Oligosaccharides	46	73	99	
Phytate	5.6	6.3	10.3	
Saponin	0.63	0	0	

0.20

0.30

 Table 1: Antinutritional factors in the whole seed (g/kg DM) of various lupin species.

5. Chemical composition of Lupin meals

Tannins

0.10

There is considerable variability in the composition of lupin meals depending on both lupin species and whether they are in a whole-seed or kernel form (Table 2). Protein content of lupins is significantly increased by the production of a kernel (seed coat removed/dehulled) form. Typically, lupin seeds have a crude protein (CP) content of between 31 and 42%, which is higher than the content of most other grain legumes. Protein content of lupins is highest in the kernel meals of *L. luteus* and *L. mutabilis* varieties, which both exceed 50% protein in the kernel meal form. Fat content is highest in the *L. mutabilis* and *L. albus* varieties. The composition of *L. mutabilis* is similar to that of soybeans. Lupins are notable in that they possess negligible starch levels within their carbohydrate component. Lignin is also present in very low quantities.

C	L. angustifolius		L. luteus		Fishmeal
Species	Seed kernel		Seed kernel		
Moisture	9 12		9	12	9
Seed coat	24	-	27	-	-
Protein	32	41	38	52	67
Fat	6	7	5	7	11
Ash	3	3	3	4	13
Lignin	1	1	1	1	-
Polysaccharides	22	28	8	12	-
Oligosaccharides	4	6	9	12	-
NFE*	51	36	43	30	-

 Table 2: Gross chemical composition (%) of whole seed and kernel of two species of lupins and fish meal.

Nitrogen free extractives = Seed coat + lignin + polysaccharides + oligosaccharides

(Source: Sipsas, 2003)

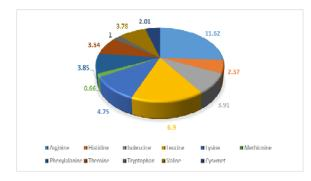


Fig 4: Essential amino acid profile of Australian sweet lupin (g/16g N)

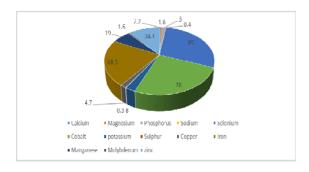
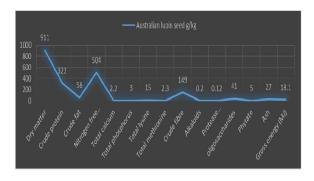
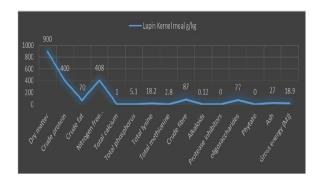


Fig 5: Mineral profile of Australian sweet lupin (per/kg as received)

6. Nutrient comparison between Australian lupin seed and kernel meal





B. Australian lupin Kernel meal

(Source: http://www.coorowseeds.com.au)

 Table 3: Essential amino acid profile of lupin kernel meal (% on dry matter basis)

Essential amino acids	lupin kernel meal			
Arginine	2.98			
Histidine	1.34			
Isoleucine	1.64			
Leucine	2.28			
Lysine	1.82			
Methionine	0.34			
Cystine	0.69			
Phenylalanine	1.51			
Tyrosine	1.12			
Tryptophan	0.43			
Valine	1.32			

(Source: Abdel-Moneim A. M. Yones. 2010).

7. Digestibility

Defined as that portion which is not excreted in the feces and which is assumed to be absorbed by the fish. Ingredients of the diet must be digested and absorbed by the fish before the nutrients can be used for growth, reproduction and other aspects of metabolism. Digestibility differs among species of fish raised under different environmental conditions. An important consideration in formulating feed is to maximize the efficient digestion and utilization of the component ingredient.

% ME = $intake energy - 0$	(energy	lost in	feces,	urine,	gills) x 100	
Feed energy						

 Table 4: Digestibility (%) of L. angustifolius and L. luteus (whole and kernel meal) in silver Perch

Digestibility of	L. angu	stifolius	L. luteus		
Nutrient (%)	Whole	kernel	kornol Whole		
Nutrient (70)	seed	Kerner	seed	kernel	
Dry matter	50.3	67.6	64.7	77.8	
Nitrogen	96.6	100.3	96.1	101.4	
Energy	59.4	74.0	72.7	85.2	
Phosphorus	71.8	80.1	77.5	73.8	

(Source: Peter white et al., 2008)

A. Australian sweet lupin seed

8. Factors affecting digestibility

There are a number of factors that affect digestibility in fish such as-

- Feed composition
- Ration composition
- Feed preparation
- Enzyme supplementation in feed
- Fish species (animal factors)
- Level of feeding
- Temperature of water
- Salinity of water

9. Benefits of lupin kernel meal in fish diet

- A cheaper source of protein
- High protein digestibility
- Increase in pellet sink rates with higher inclusion rates
- Increase in hardness and durability
- High phosphorus retention
- Does not cause enteritis in salmon compared to soy
- Proteins not damaged by heat processing

10. Use of lupin meal in aquaculture diets

Smith (2002) ^[21] investigated the effect of including up to 60% lupin kernel (Lupinus angustifolius) in P. monodon diets. The researchers conclude that when lupin was included up to 40% in the diets, weight gain was equal to and digestibility was higher than the diet using full fat SBM as the primary protein source. Other studies on rainbow trout diets likewise reported that heating LSM (Lupinus albus) did not improve nutritional quality of the diets. Supplemented with lysine and methionine, crude LSM at 44% inclusion level replaced fish meal, partially (up to 3%) in a 45% CP diet without detrimental effects on weight gain, protein efficiency or digestibility (DE la Higuera et al., 1988)^[7]. Examining dehulled LSM (Lupinus angustifolius) at 40% inclusion levels in 44% CP diets for juvenile rainbow trout showed that 49% of the fishmeal could be replaced without significantly affecting growth performance or nutrient utilization. Burel *et al.*, (1998)^[3] concluded that depending on the crop between 50 and 70% extracted lupin (Lupinus albus) could be incorporated in 40 and 44% CP diets, replacing >50 and 76% of the fish meal, respectively without significant differences in growth performance. In 56% CP diets for juvenile gilthead sea bream, LSM (Lupinus angustifolius) was included up to 30% without compromising weight gain, feed efficiency or protein, However, the researchers concluded that LSM level should not exceed 20% of total protein to avoid liver lipid deposition (Robaina et al., 1995)^[19]. Smith (2002)^[21] found that the growth rate of shrimp was not affected by the inclusion of L. angustifolius cv. Gungurru kernel meal in feeds at levels up to 200 g/kg. However, at inclusion levels >200 g/kg the growth rate decreased with increasing kernel meal content of the feed.

11. Conclusion

As lupin meals are included in aquaculture diets primarily as a protein source, high protein content and low levels of NSP are favourable characteristics of the kernel meal. Plant protein is well digested by fish and crustaceans (Eusebio, P.S., 1991)^[8]. Digestibility of diets and feed ingredients are important as they directly measure how much has been digested and metabolized. Solid waste water pollution in

aquaculture has its origin in the feedstuff used, either as wasted feed or excretion from the fish. The wasted feed is due to overfeeding, while the solid excretion is mainly due to the indigestibility of the feed. But plant meals lack the essential fatty acids EPA and DHA and are deficient in amino acids required by tropical marine species. This means that formulated diets based on plant meal usually have to be supplemented with some fish oil or fish meal.

Alternative protein sources have been found which provide suitable sources of protein and fatty acids for tropical freshwater species, however, there are still no real alternatives to fish oil, which is critical in supplying the fatty acids EPA and DHA essentially required by marine species.

12. References

- 1. Abdel-Moneim AMY. Effect of lupin kernel meal as plant protein source in diets of red hybrid tilapia (*Oreochromis niloticus x O. mossambicus*), on growth performance and nutrients utilization. African J Biol Sci 2010; 6(1):1-16.
- 2. Burel C, Boujard T, Tulli F, Kaushik SJ. Digestibility of extruded peas, extruded lupin and rapeseed meal in rainbow trout (*Oncorhynchus mykiss*) and turbot (*Psetta maxima*). Aquaculture 2000; 188:285–298.
- Burel C, Boujard T, Corraze G, Kaushik SJ, Boeuf G, Moi KA *et al.* Incorporation of high level of extruded lupin in diets for rainbow trout (*Oncorhynchus mykiss*): Nutritional value and effect on thyroid status. Aquaculture 1998; 163:325-345.
- 4. Chhorn Lim, Webster CD, Cheng-Sheng L. Alternative protein sources in Aquaculture diets. The Haworth Press, London, 2008.
- Chien YH, Chiu YH. Replacement of soybean meal by lupin (*Lupinus angustifolius*) seed meal in diets for juvenile tilapia (*Oreochromis niloticus*× *O. aureus*) reared indoors Aquacult Res 2003; 34:1261-1268.
- 6. Davis DA, Amold CA, McCallum. Nutritional value of feed peas *Pisum sativum* in practical diets formulation for *Litopenaeus vannamei*. Aquacult Nutr 2002; 8:87-94.
- 7. Higuera MDL, Carcia-Gallego M, Cardenote SA, Suarez MDG, Moyano FJ. Evaluation of lupin seed meal as an alternative protein source in feeding of rainbow trout (*Salmo gairdneri*). Aquacult 1988; 71:37-50.
- 8. Eusebio PS. Effect of dehulling on the nutritive value of some leguminous seeds as protein sources for tiger prawn, *Penaeus monodon*, juveniles. Aquaculture 1991; 99:297-309.
- 9. FAO. The State of World Fisheries and Aquaculture. Food and Agriculture Organization of the United Nations (FAO), Rome, Italy, 2012, 230.
- Ayadi FY, Rosentrater KA, Muthukumarappan K. Alternative protein sources for Aquaculture feeds. Journal of Aqua. Feeds science and Nutrition 2012; 4(1):1-26.
- 11. Francis G, Makkar HPS, Becker K. Antinutritional factors present in plant-derived alternate fish feed ingredients and their effect in fish. Aquaculture 2001; 199:197-227.
- Glencross B, Evans D, Dods K, Mcafferty P, Hawkins W, Maas R *et al.* Evaluation of the digestible value of lupin and soybean protein concentrates and isolates when fed to rainbow trout, *Oncorhynchus mykiss*, using either stripping or settlement faecal collection methods. Aquaculture 2005; 245:211–220.

- Gomes EF, Kaushik SJ. Incorporation of lupin seed meal, colzapro or triticale as protein/energy substitutes in rainbow trout diets. Proc. Third Int. Symp. Feeding and Nutrition in Fish, 28 August-1 September, Toba, Japan, 1989; 315-324.
- Hardy RW, Tacon AJG. Fish meal- historical Uses, production Trends and Future Outlook for sustainable supplies, In: Responsible Marine Aquaculture, Stickney, R.R and J.P.McVey (Eds)., CABI Publishing, Oxon, UK, 2002, 311-325.
- Hughes SG. Assessment of lupin flour as a diet ingredient for rainbow trout (Sabno gairdneri). Aquaculture 1988; 71:379-385.
- Kaushik SJ, Cowey CB. Dietary factors affecting nitrogen excretion by fish. In: C.B. Cowey and C.Y. Cho (Editors), Nutritional Strategies and Aquaculture Waste. Guelph, Ontario, 1991; 3-20.
- 17. Moyano EJ, Cordenete G, Higuera MDL. Nutritive values of diets containing a high percentage of vegetable protein for trout (*Oncorhynchus mykiss*). Aquat Living Res 1992; 5:23-29.
- 18. White P, French B, McLarty A. Producing lupin. Bulletin 4720 (Western Australia. Dept. of Agriculture and Food), 2008.
- 19. Robaina L, Moymo FJ, Izquierdo MS, Socorro J, Vergara JM. Montero D *et al.* Corn gluten, meat and bone meals as protein sources in diets for gilthead seabream (*Sparus aurata*); Nutritional and histological implications. Aquaculture 1997; 157:347-359.
- 20. Sipsas S. Protein concentration and isolates. In seeding a Future for grains in Aquaculture Feeds. B.D. Glencross(ed). Proceedings of a workshop held in Fremantle, Western Australia, 28 May, 2003. Grains research and development Corporation (GRDC), Canberra, Australia. 2003; 8-10.
- 21. Smith DM. Improving the efficacy of lupins as fishmeal replacements in aquaculture diets for prawns. Final Report to the Grains Research and Development Corporation (GRDC), Project CSM1, GRDC, Canberra, Australia, 2002, 23.
- 22. Tacon AGJ, Metian M. Global overview on the use of fish meal and fish oil in industrially compounded aquafeeds: trends and future prospects. Aquaculture 2008; 285:146–158.
- 23. Yano Y, Oikawa YH, Satomi M. Reduction of lipid in fish meal prepared from Fish waste by a yeast Yarrowia lipolytica. Int J Food Microbial 2008; 121:320-307.
- 24. Yones AM. Inclusion of lupin seed meal as plant protein source in gilthead sea bream (*Sparus aurata*) diets. J Agric Sci Mansoura Univ 2005; 309(11):6553-6564.